

## Quarterly Business Review

**January 23, 2023** 





### On The Agenda

**Program Development/Highlights** 

Results

What's Next?

**Discussion** 



#### January is School Board Recognition Month!








- schools
- New Menu Nutrition Program
- New Dietetic Support
- Discovery Kitchen Tasting Carts
- Spice it Up Discovery Kitchen events at HS/MS
- Marketing/Culinary Support

### **New Environments Signage at all Schools**
















North Reading School Community

Questions about Nutrition? Just ask our Dietitian!

- Menus/recipe ideas
- Healthy snack ideas
- Sport specific nutrition
- How to eat like an athlete
- · How to meal prep
- Special dietary needs
- Holiday eating
- Allergies
- How to eat a more protein
- vegetarian diet
- · Fitness and nutrition apps
- · Healthy eating on a budget

... and more!

We want to hear from you!

> Email us with your questions, comments or concerns today!



### **Nutrition Updates**


- Menu Works Nutritional Menu program
- Shared Registered Dietitian Weekly Support
- Added Gluten Free Menu
- Nutrition Flyer for Parents/Community





**New Discovery Kitchen Culinary Tasting Carts** 

# Discovery Kitchen Event at HS/MS




















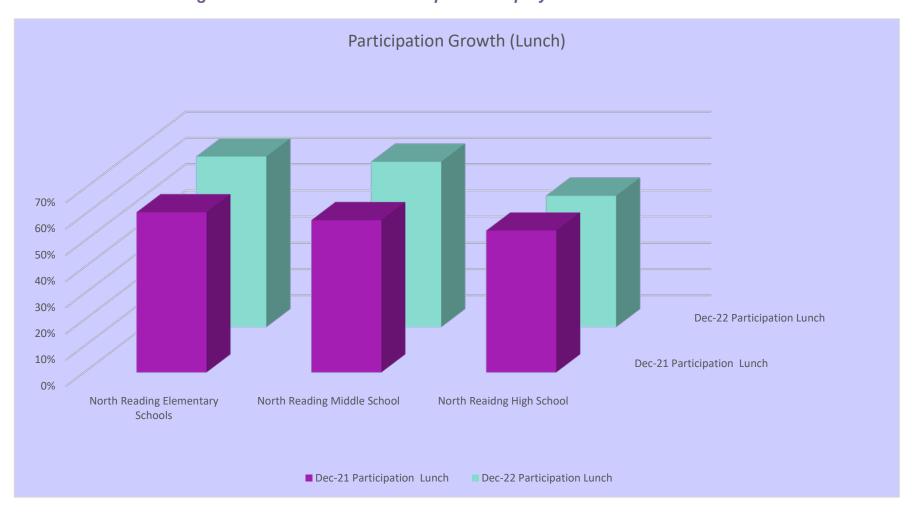
# Discovery Kitchen Event at HS/MS



### Results


### **Participation Growth**

Participation Growth is up 4% at the Elementary School, 5% at the Middle School and down 4% at the High School. Total District Participation is up by 1% from Prior December




### **Year To Date SY23**

Financial Results December 2022 YTD (Actual) and June 2022 YTD (Projected)					
	YTD 2022 - Actual		YT	D Projected	
Serving Days	70			171	
Meals Served	122,294			298747	
Average Daily Meals	1747			1747	
Sales	\$31,056	6%	\$	75,865	6%
Reimbursements	\$480,527	94%	\$	1,209,201	94%
Total Revenues	\$511,583		\$	1,285,066	
Average Daily Sales	\$7,308		\$	7,515	
Product Cost (Food)	\$227,376	44%	\$	514,027	40%
Paper Cost	\$19,070	4%	\$	47,903	4%
Discounts	(\$37,049)	-7%	\$	(93,065)	-7%
Net Product Costs	\$209,397	41%	\$	468,864	36%
Chartwells Payroll Costs	\$48,040	9%	s	120,674	9%
District Payroll Costs	\$159,761	31%	\$	320,027	25%
Total Personnel Costs	\$207,801	41%	\$	440,701	34%
Other Costs	\$18,471	4%	\$	33,248	3%
Fees	\$34,336	7%	\$	85,840	7%
Total Expenses	\$470,005	92%	\$1,0	\$1,028,653	
				-	
Profit/Loss	\$41,578	8%	\$25	\$256,414	




### What's Next?

February



March



February









# Thank you!